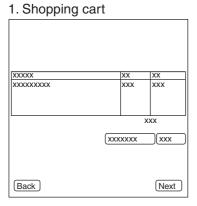

Question 18

18



2. Login



3. Address

XXXXXXXX XXXXX X	(
Xxxx	
Xxxx	▼
Back	Submit

4. Payment information

Payment infor	mation	
Name		
Card number		
Expiry date		CVC
Xxxxx		
Back		(Submit)

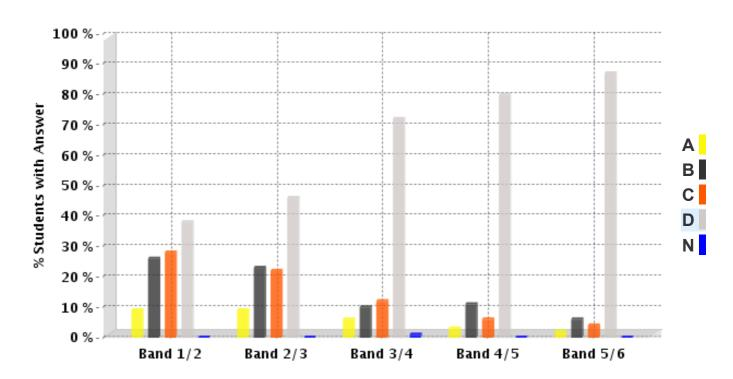
5. Thank you



Which of the following sets contains three elements that are displayed in the sequence of screens shown above?

- **A** ➤ Menus, radio buttons, scroll bars
- **B** × Menus, check-boxes, radio buttons
- C ➤ Data entry, input mask, scroll bars
- **D** ✓ Text boxes, radio buttons, drop-down menus

HSC Statistics on this Question:



Band 1/2 Band 2/3 Band 3/4 Band 4/5 Band 5/6

A 9%	9%	6%	3%	2%	
B 26%	23%	10%	11%	6%	
C 28%	22%	12%	6%	4%	
D 38%	46%	72%	80%	87%	
N 0%	0%	1%	0%	0%	

The table and graph show, for the groups of students whose marks in the examination corresponded to the borderline between two bands, what percentages of each group selected the responses A, B, C and D. N is used to identify: No valid response.